



SINCLE WINDOW SYSTEM EXPLORE I INVESTIGROW

singlewindow.jk.gov.in

INVESTOR FCSCA - Legal Metrology Application for Certificate of

Verification of Weights and Measure

Single Window System - J & K



FCSCA - Legal Metrology

Select the 'My Service List' from the left side menu. Following screen will appear:

SINGLE SYSTEM EXPLORE LINVEST IGROW				Logged in as Single
*	My Service Li	st		倄 / Dashboard / My Services List
<u>ද</u> Dashboard				
My Project	Project Name	UAT Testing 10-May	~	Add new service
A \				

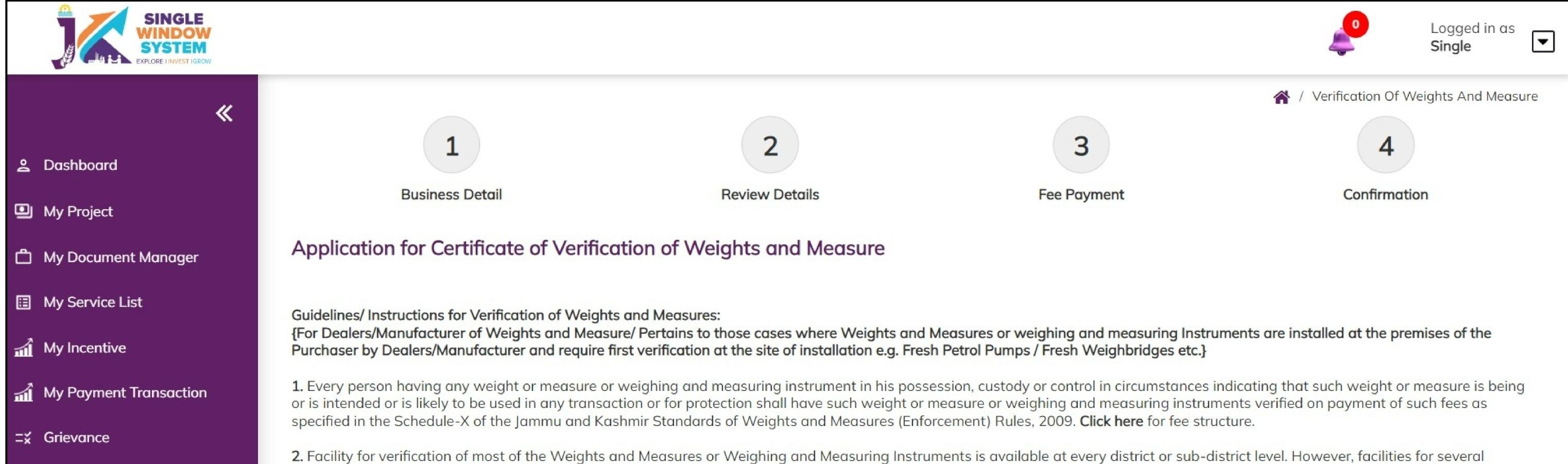
	CAF ID	390650937												
My Service List														
My Incentive	Show 10 🗸 er	ntries								S	earch	n:		
My Payment Transaction	Service Name	Î	\downarrow Department $\uparrow\downarrow$	Stage	$\uparrow \downarrow$	Applied On î↓	Tracking Number	↑↓	Due Date î↓	Status	↑↓	Document Status	$\uparrow\downarrow$	Action $\hat{\mathbf{x}}$
≍ ¥ Grievance	Application for Certi of Weights and Meas	ficate of Re-Verification sure	Legal Metrology	Pre-operation Approvals		12/05/2022	LR-322433		16/06/2022	File Number Generated		NA		:
	Application for Certi Weights and Measur	ficate of Verification of re	Legal Metrology	Pre-operation Approvals								NA		
	Apply for Obtaining \ (Outside Industrial E		PHE - Jal Shakti	Pre-operation Approvals		10/05/2022	HU-321530		21/05/2022	Submitted		Apply		•

As shown in the screenshot above, Select the Project Name and click on the Apply button from the action column next to the service name 'Application for Certificate of Verification of Weights and Measure'.

After clicking on the apply button, instruction page about the 'Application for Certificate of Verification of Weights and Measure' will appear. Read all the Instructions carefully and tick the checkbox of declaration and then click on the continue button to proceed. The screenshot of the instructions is shown in the following page:







specified Weights and Measures or Weighing and Measuring Instruments are available at Divisional Level or UT level and the applicant Dealer/Manufacturer/purchaser shall have to choose verification Offices carefully keeping in view the availability of verification facility for such specified Weights and Measures or Weighing and Measuring Instruments. **Click here** for details of Verification Offices for various categories of weights or Measures or Weighing and Measuring Instrument. The applicant Dealer/Manufacturer/purchaser shall not choose other weights or Measures or Weighing and Measuring Instrument (s) while applying for verification of following:

a) Vehicle Tanks.

b) Weighbridges.

c) Autorikshaws.

d) Mobile Bowsers.

3. The applicant Dealer/Manufacturer/purchaser in the online application apart from filling other details shall have to upload in pdf format from document Manager the following mandatory Documents:

a) ID proof of the applicant (Aadhaar Card/Pan Card/Ration card/Driving Licence).

b) Manufacture/Purchase/Sale Document

c) License Copy of Dealer/Manufacturer of Weights and Measure.

d) Certificate of Model Approval from Director Legal Metrology New Delhi (if required under rules).

e) For fresh Vehicle Tank/Auto-Rikshaws/Auto-Faremeter- documents related to Registration Certificate from Transport Department.

f) For fresh Dispensing Units (Petrol pumps), Letter of Appointment of Dealership/Intent letter from concerned Oil Marketing Company, NOC from District Authority, and Request Letter from Sales Officer of the Oil Marketing Company. However, verification officer may check other related documents at the time of physical verification.

4. Every applicant Dealer/Manufacturer/purchaser of Weights or Measure or Weighing and Measuring Instrument, shall have to apply online for such verification in the same quarter in which the such Weights or Measures or Weighing and Measuring Instruments have been manufactured/purchased. If applicant Dealer/Manufacturer/purchaser applies after the prescribed time period, she/he shall have to pay late fee equal to 50% of the prescribed fee for every quarter (every 90days) in addition for the prescribed fee.

5. Every applicant Dealer/ Manufacturer/purchaser of Weights or Measure or Weighing and Measuring Instrument, shall have to present his/her Weights or Measure or Weighing and Measuring Instrument in the Working Standard Lab/Verification Office/ on the date of Physical verification communicated online by the concerned verification Officer, if such Weights or Measures or Weighing and Measures or Weighing and Measuring Instruments of the applicant are movable. However, in view of exigency and time constraints, the Verification officer may sometime reschedule date already communicated and communicate a fresh date for such verification.

6. If the applicant Dealer/Manufacturer/purchaser of Weights or Measure or Weighing and Measuring Instrument, applies for verification of his/her Movable Weights or Measure or Weighing and Measuring Instrument, applies for verification of his/her Movable Weights or Measure or Weighing and Measuring Instrument, applies for verification of his/her Movable Weights or Measure or Weighing and Measuring Instrument, applies for verification of his/her Movable Weights or Measure or Weighing and Measuring Instrument, applies for verification of his/her Movable Weights or Measure or Weighing and Measuring Instrument at his/her premises, he/she shall have to:

a) Pay additional fee at the rate of full fee applicable for Weights or Measure or Weighing and Measuring Instrument intended for such verification.
b) Provide suitable mobility for transporting Lab Instruments from the office of verification officer to the premises of the applicant and back to the office of the concerned verification officer as per the schedule communicated for physical verification. However, in view of exigency and time constraints, the Verification officer may sometime reschedule date already communicated and communicate a fresh date for such verification.

c) provide suitable manpower for manual handling of heavy Weights or Measure or Weighing and Measuring Instrument.

7. If the applicant Dealer/Manufacturer/purchaser of Weights or Measure or Weighing and Measuring Instrument, applies for verification of Weights or Measure or Weighing and Measuring Instrument which required verification at the site of installation at the premises of the purchase applicant, applicant Dealer/Manufacturer/purchaser shall have to:

a) provide suitable mobility for transporting Lab Instruments from the office of verification officer to premises of the applicant and back to the office of the concerned verification officer as per the schedule communicated for physical verification. However, in view of exigency and time constraints, the Verification officer may sometime reschedule date already communicated and communicate a fresh date for such verification.

b) provide Suitable manpower for manual handling of heavy Weights or Measure or Weighing and Measuring Instrument.

8. At the time of verification, Weights or Measure or Weighing and Measuring Instrument presented to the Verification Officer shall be in neat and clean condition and if necessary, the concerned verification officer shall require the applicant of W&Ms to make necessary arrangements for cleaning.

9. Weights or Measure or Weighing and Measuring Instrument which conform to the prescribed standards prescribed standards established under Legal Metrology Act, 2009 and Legal Metrology (General Rules), 2011 shall be stamped with prescribed codes and online certificate downloadable within 48 hours will be issued by concerned verification Officer.

10. If the Weights or Measure or Weighing and Measuring Instrument doesn't conform to the prescribed standards established under Legal Metrology Act, 2009 and Legal Metrology (General Rules), 2011 at the time of such verification, the concerned verification officer shall reject such Weights or Measure or Weighing and Measuring Instrument and issue an online 'rejection certificate' downloadable within 48hours. However, in case, the defects so observed are repairable/removable, the concerned verification officer shall rejects or Weighing and Measuring Instrument to the applicant; informing him/her online of the defects/errors in his/her Weights or Measure or Weighing and Measuring Instrument to the applicant; informing him/her online of the defects/errors in his/her Weights or Measure or Weighing and Measuring Instrument to the applicant; informing him/her online of the defects/errors in his/her Weights or Measure or Weighing and Measuring Instrument to the applicant; informing him/her online of the defects/errors in his/her Weights or Measure or Weighing and Measuring Instrument who may get the same removed from the concerned Manufacturer /authorized Repairer of Weights or Measure or Weighing and Measuring Instrument.

11. If the necessary repairs /adjustments are completed within the seven days and application is resubmitted and such Weights or Measure or Weighing and Measuring Instrument (s) is/are presented within prescribed period, shall be verified on payment of additional fee at the rate of 50% of the fee prescribed fee for such Weights or Measure or Weighing and Measuring Instrument (s) and after the prescribed time, full fee shall be charged as per Sch. X of the Jammu and Kashmir Standards of Weights and Measures (Enforcement) Rules, 2009.

12. For Verification of Vehicle tank, the applicant Purchaser shall have to bear the charges on account of filling of water into different chambers of such Vehicle tank for the purpose of obtaining necessary readings for such verification/recalibration. Such water filing facilities (Calibration Towers) are under the management of private player on competitive market basis. Applicants can choose any available calibration Tower/plant for filling of water into his/her vehicle tank for the purpose of Calibration.

13. For verification of Weigh-bridges, the applicant Dealer/Manufacturer/purchaser shall have to bear Mobile Testing kit charges (User charges) (to be paid online along with prescribed application fee) at the rate of Rs.2000/ (Two thousands only) per Weigh-bridge in addition to the prescribed fee/application fee as per Sch. X of the Jammu and Kashmir Standards of Weights and Measures (Enforcement) Rules, 2009.

Declarations

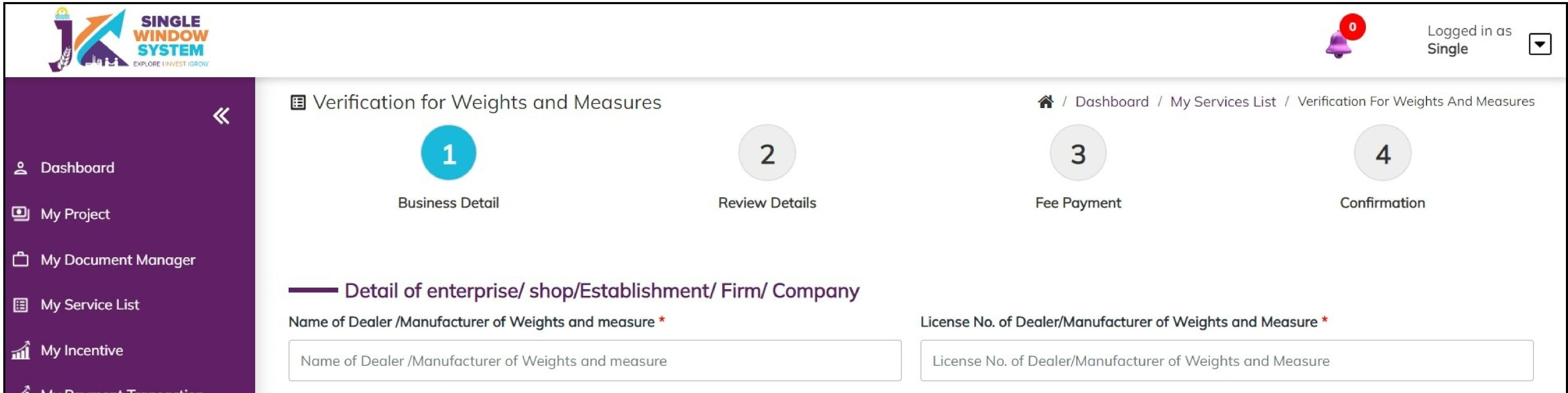
Certified that I/ we have carefully read all the provisions of the Legal Metrology Act, 2009, Legal Metrology (General) Rules, 2011, and the Jammu and Kashmir Standards of Weights and Measures (Enforcement) Rules, 2009 and do hereby agree to abide by all the provisions of the Act/the rules/ administrative orders and all instructions/guidelines provided immediately before the start of this online application form or any instruction/guideline to be issued/provided therein by the Legal Metrology Department. I/ We also do hereby declare that all the information filled/statements/documents submitted in this online application form are true and correct to the best of my/ our knowledge and belief.







After clicking on the continue button, the following form will appear:



My Payment Transaction	Partnership / Proprietorship		
	First Name *	Middle Name	Last Name *
	First Name	Middle Name	Last Name
	Relation of Applicant with Dealer/Manufacturer *	Email ID *	
	Select Option	Email ID	
	Work Area *	Types of Business *	
	Work Area	Select Type of Traders	

Detail of enterprise/ shop/Establishment/ Firm/ Company:

Name of Dealer /Manufacturer of Weights and measure- Here enter the name of the dealer.

License No. of Dealer/Manufacturer of Weights and Measure- Here enter the license No. of dealer or manufacturer of weights and measure.

Partnership / Proprietorship- Select whether you are applying for partnership or proprietorship

Name of Applicant:

First Name- Enter the first name of the applicant.

Middle Name- Enter the middle name of the applicant.

Last Name- Enter the last name of the applicant.

Relation of Applicant with Dealer/Manufacturer- Mention here the relationship of the applicant with the dealer or manufacturer.

Email ID - Enter the Email ID of the applicant here.





Work Area - Enter the work area here.

Types of Business- Select the type of business from the dropdown list.

Business Address		
Urban/ Rural		
O Urban	O Rural	
	cation/calibration	
Proposal Type	Category Type	Denomination
Select Proposal Type		

Quantity		Date Of Manuf	acture/Purchase/Sal	le				
Quantity		dd-mm-yyyy						
Add Row								
Proposal Type	Category Type De	nomination	Quantity	Date Of Manufacture/	Purchase/Sale		Total	Action
	nd Measuring Instrument	S						
Proposal Type		Category Type			Denomination			
Select Proposal Type				\$				\$
Manufacturing Company	Name	Model			Quantity			
Name of Company		Model			Quantity			
Date Of Manufacture/Pu	rchase/Sale							
dd-mm-yyyy								
Add Row								
Proposal Type	Category Type		Denomination	Q	uantity	Total	Actio	on

Business Address:

Urban/Rural- Select the type of business address i.e., Urban and Rural and the text fields will expand accordingly. Now, fill the full business address.

Weights and Measures requiring Verification/calibration:

Proposal Type- Select the proposal type from the dropdown list.

Category Type- Select the category type from the dropdown list.

Denomination- Enter the denomination here.

Quantity- Specify the quantity here.





Date Of Manufacture/Purchase/Sale- Enter the Date of manufacture, Purchase or Sale.

These inputs once entered will be reflected in the table below. User can input multiple Weights and Measures requiring Verification/calibration data clicking on the **Add Row Button** and all the data will be reflected in the respective column of the following table.

Proposal TypeCategory TypeDenominationQuantityDate Of Manufacture/Purchase/SaleTotalAction

12



Brass weights

1kg

2022-08-09

60.00

Remove

Weighing and Measuring Instruments:

Proposal Type- Select the proposal type from the dropdown list.

Category Type- Select the category type from the dropdown list.

Denomination- Enter the denomination here.

Manufacturing Company Name- Enter here the name of the manufacturing company.

Model- Enter the model of the instrument here.

Quantity- Specify the quantity here.

Date Of Manufacture/Purchase/Sale- Enter the Date of manufacture, Purchase or Sale.

These inputs once entered will be reflected in the table below. User can input multiple weighing and measuring instruments by clicking on the **Add Row Button** and all the data will be reflected in the respective column of the following table.

Proposal Type	Category Type	Denomination	Quantity	Total	Action	
Measuring Instrument	Flow Meters/ Bulk Meters	flow rate upto 100Litres/min	12	12000	View	Remove






Type *	Inside/Outside Office *	Description
Select type	Select Inside/Outside Office	
Late Fee	Amount	Application Total Fee *
0	0	0
Work District *	Verification Office *	
Select District	Select Verification Office	

Manufacture/Purchase/Sale Details

Add Row

Date Of Manufacture/Purchase/Sale	Manufacture/Purchase/Sale Docur	ument Action	1
dd - mm - yyyy	Select File		
Documents			
D proof of the applicant (Aadhaar Card/Pan Card/Ration ard/Driving Licence).	Purchase/Sale Bill/Manufacturing Detail *	Certificate of Model Approval from Director Legal New Delhi (if required under rules)	Metrolog
Select File	Select File	Select File	
ther document as may be required depecding upon type of v	weighing and measuring instrument (as per instruction)		
Select File			
icense Copy of Dealer/Manufacturer of Weights and Measur			
Select File			
	Declarations		

Certified that I/ we have carefully read all the provisions of the Legal Metrology Act, 2009, Legal Metrology (General) Rules, 2011, and the Jammu and Kashmir Standards of Weights and Measures (Enforcement) Rules, 2009 and do hereby agree to abide by all the provisions of the Act/the rules/ administrative orders and all instructions/guidelines provided immediately before the start of this online application form or any instruction/guideline to be issued/provided therein by the Legal Metrology Department. I/ We also do hereby declare that all the information filled/statements/documents submitted in this online application form are true and correct to the best of tmy/ our knowledge and belief.



Type- Select the type from the dropdown list whether it is movable or immovable.

Inside/Outside Office- Select the type from the dropdown list whether it is at office premises or at trader's premises.

Description- Type here the description.

Late Fee- Enter the amount of late fee, if any.

Amount- Enter the amount here.

Application Total Fee- Enter the amount of total application fee.

Work District- Select the work district from the dropdown menu.

Verification Office- Select the verification office.





Manufacture/Purchase/Sale Details:

Date Of Manufacture/Purchase/Sale- Here, select the date Of Manufacture/ Purchase/Sale

Manufacture/Purchase/Sale Document- Select the document related to manufacture, purchase or sale.

User can input multiple Manufacture/Purchase/Sale Details by clicking on the **Add Row Button** and if extra or unnecessary rows are added we can remove the desired row by clicking on the remove button in the action column. Note- Remove button in the action column will only appear when more than one row is added.

Documents :

In the Documents section select the documents from the drop down menu. Select all the documents accordingly. If the document is not in the dropdown then you can add that document in document manager and your document will be then showing under the dropdown menu. After filling all the required fields, read the declaration carefully and tick the checkbox of declaration. Now, click on the

Submit button to proceed.

Now, you can view all the filled details. To change/modify any details click on the Edit button, else click on the Continue button. Now the payment page will appear. After the successful payment the process is completed.

